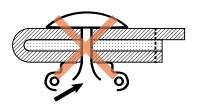
Inspection Guide


Snap •

Make sure the tip of the Cap is properly curled.

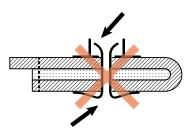






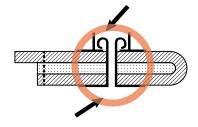


Make sure the Stud and Post are firmly attached.



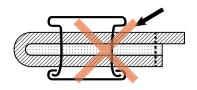






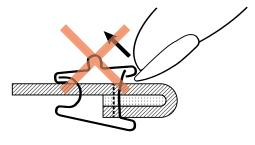
SNAPET® -

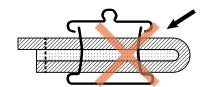
Make sure there is no gap between the fabric and SNAPET®, and confirm the SNAPET® is firmly attached.





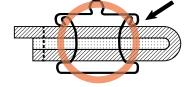












Make sure the bottom of the SNAPET® Post is flat.

